

High Productivity Cooking Electric Tilting Boiling Pan, 200lt, Wall mounted

ITEM #	
MODEL #	
NAME #	
SIS #	
AIA #	



586014 (PBOT20EWEO)

Electric tilting Boiling Pan 200lt, GuideYou panel, wall mounted

Short Form Specification

Item No.

AISI 304 stainless steel construction. Deep drawn vessel in AISI 316 stainless steel. Insulated and counterbalanced lid. Motorized tilting with variable speed control. Pan can be tilted beyond 90° to completely empty the food. Food is uniformly heated via the base and the side walls of the pan by an indirect heating system using integrally generated saturated steam at a maximum temperature of 125°C in a jacket with an automatic deaeration system. Safety valve avoids overpressure of the steam in the jacket. Safety thermostat protects against low water level in the double jacket. TOUCH control panel. SOFT function. Possibility to store recipes in single or multiphase cooking process, with different temperature settings. Built in temperature sensors for precise control of cooking process. IPX6 water resistant. Configuration: wall mounted.

Main Features

- Kettle is jacketed up to 134 mm from upper rim.
- Edge of the large pouring lip can be equipped with a strainer (option).
- Motorized, variable pan tilting with "SOFT STOP". Tilting and pouring speeds can be precisely adjusted. Pan can be tilted over 90° to facilitate pouring and cleaning operations.
- Built in temperature sensor to precisely control the cooking process.
- USB connection to easily update the software, upload/download recipes and download HACCP data.
- IPX6 water resistant.
- Kettle is suitable to boil, steam, poach, braise or simmer all kinds of produce.
- Isolated upper well rim avoids risk of harm for the user.
- Ergonomic vessel dimensions, with a large diameter and shallow depth facilitates stirring and gentle food handling.
- Max pressure of inner jacket at 1.7 bar; minimum working pressure at 1 bar. Allows temperature control between 50 and 110°C.

Construction

- Cooking vessel in 1.4435 (AISI 316L) stainless steel featuring directional pouring lip. Doublejacket in 1.4404 (AISI 316L) stainless steel designed to operate at a pressure of 1.5 bar.
- External panelling and internal frame made of 1.4301 (AISI 304) stainless steel.
- Double-lined insulated lid in 1.4301 (AISI 304) stainless steel mounted on the cross beam of the unit, counterbalanced by a hinge that remains open in all positions.
- Safety valve avoids overpressure of the steam in the double jacket.
- Safety thermostat protects against low water level in the double jacket.
- Water mixing tap is available as optional accessory to make water filling and pan cleaning easier.
- Can be prearranged for energy optimisation or external surveillance systems (optional).
- Possibility to store recipes in single or multiphase cooking process, with different temperature settings.
- 98% recyclable by weight; packaging material free of toxic substances.
- Ergonomic and user friendly thanks to the high tilting position and the pouring lip design which allow to easily fill containers.
- Front-mounted inclined led "TOUCH" control panel with recessed deep drawn casing,

APPROVAL:





High Productivity Cooking Electric Tilting Boiling Pan, 200lt, Wall mounted

Power Socket, CEE16, built-in,

16A/400V, IP67, red-white - factory

PNC 912468

features self-explanatory display functions which guide operator throughout the cooking process: simultaneous display of actual and set temperature as well as set cooking time and remaining cooking time; real time clock; "SOFT" control for gentle heating up for delicate food; 9 power simmering levels from gentle to heavy boiling; timer for deferred start; error display for quick troubleshootina.

- Minimised presence of narrow gaps for easier cleaning of the sides to meet the highest hygiene
- GuideYou Panel activated by the uservia settings to easily follow the multiphase recipes, granting a proper and controlled cooking and a better appliance optimization.

The system will provide maintenance reminders, in line with ESSENTIA program, helping the user to properly take care of the product, avoiding downtimes.

- Highly-visible and bright led TOUCH control panel features user-friendly icons and intuitive self-explanatory command options. Display visualizes:
 - Actual and set temperature

 - Set and remaining cooking timePre-heating phase (if activated)GuideYou Panel (if activated)

 - Deferred start
 - Soft Function to reach the target temperature smoothly
 - 9 Power Control levels from simmering to fierce boiling
 - Pressure mode (in pressure models)
 - Stirrer ON/OFF settings (in round boiling models)
 - Error codes for quick trouble-shooting
 - Maintenance reminders

User Interface & Data Management

• Connectivity ready for real time access to connected appliances from remote and data monitoring (requires optional accessory - contact the Company for more details).

PNC 910005 🗆

Optional Accessories Strainer for 200lt round tilting

boiling pans	1110 710005	_
 Basket for 200lt round boiling pans (diam. 760mm) 	PNC 910025	
• Base plate for 2001t boiling pans	PNC 910035	
 Measuring rod for 200lt tilting boiling pans 	PNC 910046	
 Strainer for dumplings for 200lt tilting boiling pans 	PNC 910056	
 Scraper for dumpling strainer for boiling and braising pans 	PNC 910058	
 Food tap strainer rod for stationary round boiling pans 	PNC 910162	
 FOOD TAP STRAINER - PBOT 	PNC 911966	
 C-board (length 1400mm) for tilling units - factory fitted 	PNC 912186	

fitted		
 Power Socket, CEE32, built-in, 32A/400V, IP67, red-white - factory fitted 	PNC 912469	
 Power Socket, SCHUKO, built-in, 16A/230V, IP68, blue-white - factory fitted 	PNC 912470	
 Power Socket, TYP23, built-in, 16A/230V, IP55, black - factory fitted 	PNC 912471	
 Power Socket, TYP25, built-in, 16A/400V, IP55, black - factory fitted 	PNC 912472	
 Power Socket, SCHUKO, built-in, 16A/230V, IP55, black - factory fitted 	PNC 912473	
 Power Socket, CEE16, built-in, 16A/230V, IP67, blue-white - factory fitted 	PNC 912474	
 Power Socket, TYP23, built-in, 16A/230V, IP54, blue - factory fitted 	PNC 912475	
 Power Socket, SCHUKO, built-in, 16A/230V, IP54, blue - factory fitted 	PNC 912476	
 Power Socket, TYP25, built-in, 16A/400V, IP54, red-white - factory fitted 	PNC 912477	
 Manometer for tilting boiling pans - factory fitted 	PNC 912490	
Automatic water filling (hot and cold) for tilting units - to be ordered with water mixer - factory filted	PNC 912735	
Kit energy optimization and potential free contact - factory fitted	PNC 912737	
 Mainswitch 60A, 10mm² - factory fitted 	PNC 912774	
 Spray gun for tilting units - against wall (height 400mm) - factory fitted 	PNC 912775	
 Food tap 2" for tilting boiling pans (PBOT) - factory fitted 	PNC 912779	
Emergency stop button - factory fitted	PNC 912784	
 Mixing tap with drip stop, two knobs, 815mm height, 600mm swivelling depth for PBOT/PFET - factory fitted 	PNC 913554	
 Mixing tap with drip stop, two knobs, 815mm height, 450mm swivelling depth for PBOT/PFET - factory fitted 	PNC 913555	
 Mixing tap with drip stop, two knobs, 685mm height, 600mm swivelling depth for PBOT/PFET - factory fitted 	PNC 913556	
 Mixing tap with drip stop, two knobs, 685mm height, 450mm swivelling depth for PBOT/PFET - factory fitted 	PNC 913557	
 Mixing tap with two knobs, 520mm height, 600mm swivelling depth for PXXT- KWC - factory fitted 	PNC 913567	





High Productivity Cooking Electric Tilting Boiling Pan, 2001t , Wall mounted

 Mixing tap with one lever, 564mm height, 450mm swivelling depth for PXXT- KWC - factory fitted

 Connectivity kit for ProThermetic Boiling and Braising Pans ECAP factory fitted

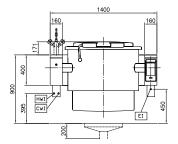




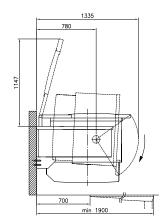
High Productivity Cooking Electric Tilting Boiling Pan, 2001t, Wall mounted



Front



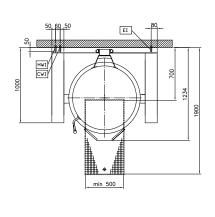
Side



CWI1 = Cold Water inlet 1 (cleaning)

Electrical inlet (power) ΕI HWI Hot water inlet

Top



Electric

Supply voltage:

586014 (PBOT20EWEO) 400 V/3N ph/50/60 Hz

Total Watts: 30.2 kW

Installation:

Type of installation: Wall mounted

Key Information:

Configuration: Round; Tilting Working Temperature MIN: 50 °C 110 °C Working Temperature MAX: Vessel (round) diameter: 800 mm Vessel (round) depth: 490 mm External dimensions, Width: 1400 mm External dimensions, Depth: 1000 mm 400 mm External dimensions, Height: Net weight: 360 kg Net vessel useful capacity: 200 It Tilling mechanism: **Automatic**

Double jacketed lid:

Heating type: Indirect







